INFORMATION SYSTEMS EDUCATION JOURNAL

Volume 19, No. 4 August 2021 ISSN: 1545-679X

In this issue:

- The Impact of Industrial Placement on BIS Graduate Employment and Further Educational Advancement Pak-Lok Poon, Central Queensland University Man Fai Lau, Swinburne University of Technology Sau-Fun Tang, The Royal Victorian Eye and Ear Hospital
 Promoting Positive Student Outcomes: The Use of Reflection and Planning
- 13. Promoting Positive Student Outcomes: The Use of Reflection and Planning Activities with a Growth-Mindset Focus and SMART Goals Laura F. Poe, Longwood University Nita G. Brooks, Middle Tennessee State University Melina Korzaan, Middle Tennessee State University Andrea R. Hulshult, Miami University Regionals David M. Woods, Miami University Regionals
- 23. Effects of emergency online learning during COVID-19 pandemic on student performance and connectedness Kristi L. Boardman, Siena College Stephanie A. Vargas, Siena College Jami L. Cotler, Siena College Dmitry Burshteyn, Siena College
- 37. Python Programming in an IS Curriculum: Perceived Relevance and Outcomes Jennifer Xu, Bentley University Mark Frydenberg, Bentley University
- 55. Curriculum? Shmurriculum! The Relationship Between Major Curriculum Characteristics and First-Year Earnings for Information Systems Graduates Guido Lang, Quinnipiac University Jason H. Sharp, Tarleton State University
- 61. Towards Improving Student Expectations in Introductory Programming Course with Incrementally Scaffolded Approach Deepak Dawar, Miami University
- 77. Class Participation and Student Performance: A Follow-up Study Ernst Bekkering, Northeastern State University Ted Ward, Northeastern State University



The **Information Systems Education Journal** (ISEDJ) is a double-blind peer-reviewed academic journal published by **ISCAP** (Information Systems and Computing Academic Professionals). Publishing frequency is six times per year. The first year of publication was 2003.

ISEDJ is published online (https://isedj.org). Our sister publication, the Proceedings of EDSIGCON (https://proc.iscap.info) features all papers, panels, workshops, and presentations from the conference.

The journal acceptance review process involves a minimum of three double-blind peer reviews, where both the reviewer is not aware of the identities of the authors and the authors are not aware of the identities of the reviewers. The initial reviews happen before the EDSIGCON conference. At that point papers are divided into award papers (top 15%), other journal papers (top 25%), unsettled papers, and non-journal papers. The unsettled papers are subjected to a second round of blind peer review to establish whether they will be accepted to the journal or not. Those papers that are deemed of sufficient quality are accepted for publication in the ISEDJ journal. Currently the target acceptance rate for the journal is under 40%.

Information Systems Education Journal is pleased to be listed in the Cabell's Directory of Publishing Opportunities in Educational Technology and Library Science, in both the electronic and printed editions. Questions should be addressed to the editor at editor@isedj.org or the publisher at publisher@isedj.org. Special thanks to members of ISCAP/EDSIG who perform the editorial and review processes for ISEDJ.

2021 ISCAP Board of Directors

Eric Breimer Siena College President James Pomykalski Susquehanna University Vice President

Jeffrey Cummings Univ of NC Wilmington Director

Michelle Louch Carlow University Director

Tom Janicki Univ of NC Wilmington Director/Meeting Facilitator Melinda Korzaan Middle Tennessee State Univ Director

Michael Smith Georgia Institute of Technology Director/Secretary

Anthony Serapiglia St. Vincent College Director/2021 Conf Chair Jeffry Babb West Texas A&M Past President/ Curriculum Chair

Niki Kunene Eastern CT St Univ Director/Treasurer

Lee Freeman Univ. of Michigan - Dearborn Director/JISE Editor

Copyright © 2021 by Information Systems and Computing Academic Professionals (ISCAP). Permission to make digital or hard copies of all or part of this journal for personal or classroom use is granted without fee provided that the copies are not made or distributed for profit or commercial use. All copies must bear this notice and full citation. Permission from the Editor is required to post to servers, redistribute to lists, or utilize in a for-profit or commercial use. Permission requests should be sent to Paul Witman, Editor, editor@isedj.org.

INFORMATION SYSTEMS EDUCATION JOURNAL

Editors

Jeffry Babb Co-Editor West Texas A&M University

Ira Goldman Teaching Cases Co-Editor Siena College Paul Witman Co-Editor California Lutheran University

Paul Witman Teaching Cases Co-Editor California Lutheran University

Anthony Serapiglia Associate Editor St. Vincent's College Thomas Janicki Publisher U of North Carolina Wilmington

Donald Colton Emeritus Editor Brigham Young University Hawaii

Jason H. Sharp Associate Editor Tarleton State University

2021 ISEDJ Editorial Board

Wendy Ceccucci Quinnipiac University

Ulku Clark U of North Carolina Wilmington

Amy Connolly James Madison University

Jeffrey Cummings U of North Carolina Wilmington

Christopher Davis U of South Florida St Petersburg

Mark Frydenberg Bentley University

Nathan Garrett Woodbury University

Biswadip Ghosh Metropolitan St U of Denver

Ranida Harris Indiana University Southeast Scott Hunsinger Appalachian State University

Melinda Korzaan Middle Tennessee St Univ

James Lawler Pace University

Li-Jen Lester Sam Houston State University

Michelle Louch Carlow College

Jim Marquardson Northern Michigan Univ

Mary McCarthy Central CT State Univ

Richard McCarthy Quinnipiac University

Muhammed Miah Tennessee State Univ RJ Podeschi Millikin University

James Pomykalski Susquehanna University

Renee Pratt Univ of North Georgia

Dana Schwieger Southeast Missouri St Univ

Cindi Smatt Univ of North Georgia

Karthikeyan Umapathy University of North Florida

Thomas Wedel California St Univ Northridge

Peter Y. Wu Robert Morris University

Jason Xiong Appalachian St University

Python Programming in an IS Curriculum: Perceived Relevance and Outcomes

Jennifer Xu jxu@bentley.edu

Mark Frydenberg mfrydenberg@bentley.edu

Computer Information Systems Department Bentley University Waltham, MA 02452

Abstract

Recent years have witnessed a growing demand for business analytics-oriented curricula. This paper presents the implementation of an introductory Python course at a business university and the attempt to elevate the course's relevance by introducing data analytics topics. The results from a survey of 64 undergraduate students of the course are analyzed to understand their perceived relevance of having Python programming skills upon entering the workplace, and how course design and other student characteristics influenced the perceptions of their learning and performance. Results demonstrate that business students are highly motivated to take Python programming courses to better position themselves for future career opportunities in the growing field of data analytics. We also found that students with no prior programming experience performed better than students who had some prior programming experience, suggesting that Python is an appropriate choice for a first programming language in the Information Systems (IS) curriculum. The paper concludes with recommendations for offering an analytics-focused first programming course to bring added relevance to IS students learning programming skills.

Keywords: Python programming, business analytics, IS curriculum, relevance of IS

1. INTRODUCTION

Information Systems (IS) programs have continually incorporated contemporary concepts and technologies to prepare students for the complex business and technology environment (Bell, Mills, & Fadel, 2013; Topi, Valacich, Wright, Kaiser, Numamaker Jr. & Sipior, 2010). The advent of the big data era in recent years has spawned an increasing demand for business analytics skills and talents. To remain relevant and successful in this fast-growing market, many IS programs have adjusted their curricula to include more business analytics focused courses (Clayton & Clopton, 2019; Hilgers, Stanley, Elrod, & Flachsbart, 2015; Holoman, 2018; Sidorova, 2013; Wymbs, 2016). A common trend has been the shift from Java programming courses to Python programming courses. Because of its simplicity, flexibility, and availability of many libraries for data analysis, Python has become a widely used language for business analytics, marketing analytics, finance analytics, and many other application domains requiring data analytics. Python is ranked the world's most popular coding language by IEEE (Cass, 2018) and was named the "Language of the Year" of 2018 by the Application Development Trends Magazine (Ramel, 2019). Although Python's popularity has been well known, it remains unclear how IS and business students perceive the importance of Python programming skills to their future careers and what factors influence their learning outcomes in Python courses. This paper is motivated by the IS discipline's dedication to maintaining relevance (Agarwal & Lucas, 2005; Baskerville & Myers, 2002; Benbasat & Zmud, 2003; Robey, 1996) and, more specifically, by the surging demand for including Python programming into the curricula of business schools or IS programs specializing in business analytics. We intend to address two research questions:

• *RQ1:* How do IS and business students perceive the relevance of Python programming to their future career?

• *RQ2:* What factors impact the students' perceptions of learning outcomes and their actual performance?

To address these research questions, we conducted a survey study and collected responses from 64 undergraduate students who took an introductory Python programming course at a business school of a northeastern U.S. university. We expect that students' positive perceptions of the relevance and learning outcomes may encourage enrollment in programming and other IS courses and help promote IS programs.

2. LITERATURE REVIEW

Business Analytics in IS Curriculum

To maintain relevance to the ever changing, increasingly complex technological and business environment, the Association for Information Systems (AIS) has developed a series of model curricula for graduate and undergraduate IS programs (Gorgone, Davis, Valacich, Topi, Feinstein & Longenecker Jr., 2002; Topi, Helfert, Ramesh & Wigand, 2011; Topi et al., 2010). However, because of various constraints, adhering to a standard model curriculum (Bell et al., 2013) is often difficult for all IS programs, and a more specialized curriculum may help IS programs seize market opportunities, maintain relevance, and address various challenges such as declining enrollment (Sidorova, 2013).

The emergence of data science and data analytics has brought about increased interest in introducing coding to non-computer science majors (Holoman, 2018; Silveyra, 2019; Wilder & Ozgur, 2015). Many IS programs have already implemented business analytics-oriented curricula in order to keep IS education relevant in a data-centric business environment. Among the business analytics skills recommended by prior studies (Gupta, Goul, & Dinter 2015; Hilgers et al., 2015; Wymbs, 2016), programming has repeatedly been identified as an essential skill. Although application development was removed from the core of IS 2010 model curriculum (Topi et al., 2010), over 80 percent of the IS programs surveyed still kept programming courses in their curriculum core (Bell et al., 2013). This reflects the belief of many IS educators that programming remains an important topic and that, although software development may no longer be a typical career choice for IS graduates, programming is a very useful skill for future business professionals.

Learning and Teaching Programming

Our RQ2 concerns learning outcomes. A large body of research that investigates the psychological and cognitive processes of learning to program and their impacts on learning outcomes (e.g., teaching effectiveness and individual performance) can be found in the literature of computer science (CS) education. The main finding in the literature is that learning outcomes can be affected by various factors including learners' cognitive development levels, learning styles, motivations, background, prior learning experience, and context and environment (Lau & Yuen, 2009; Robins, Rountree & Rountree, 2003; Shaw, 2012; Tie & Umar, 2010; White & Sivitanides, 2002). Roughly speaking, these factors can be grouped into three categories: individual characteristics, language characteristics, and context characteristics.

Individual Characteristics

Prior research has long studied the impact of individual characteristics on the outcomes of learning to program. One of the important characteristics is an individual's cognitive development level (Mayer, Dyck & Vilberg 1989). The cognitive development theory (Piaget, 1972) identifies three age-related development levels: pre-operational (2 - 7 years), concrete (7 - 12 years), and operational (12 years and above). The operational level requires abilities to abstract, form hypothesis, and solve complex problems (Biehler & Snowman, 1986). White and Sivitanides (2002) posited that an individual's cognitive development level predicts her programming performance and that different languages require different cognitive levels. For example, scripting and markup languages (e.g., HTML) require lower levels than object-oriented languages (e.g., Java and C++). Studies have found that an individual's learning style can also affect her performance in learning to program

(Lau & Yuen, 2009; Shaw, 2012; Tie & Umar, 2010). Perkins, Hancock, Hobbs, Martin & Simmons (1989) identified two types of learners, stoppers and movers, differentiated by their attitudes and behaviors when encountering a problem or a lack of direction to proceed. Stoppers often have a negative emotional reaction to errors and problems and cease to try; while movers continue to try, search, experiment, and revise. Research has also investigated the impacts of many other individual characteristics. For example, individuals with strong motivations often commit themselves to performing well and to acquiring the skill (Pendergast, 2006). Additionally, several studies have focused on the gender effect because of the dominance of male programmers in the information technology sector (Lau & Yuen, 2009; Underwood, G., McCaffrey, M., & Underwood 1990; Yau & Cheng, 2012) and reported mixed findings.

Although CS education research has accumulated a significant body of knowledge about learning and teaching programming, only a limited number of studies in the IS literature (Pendergast, 2006; Roussev, 2003; Urbaczewski & Wheeler, 2001; Zhang, Zhang, Stafford, & Zhang, 2013). can be found to focus on teaching business students how to program. Business students are different from CS students in many aspects (e.g., motivations, background, and perceptions of relevance). For this research question (RQ2), we propose our first hypothesis as

H1: A student's individual characteristics have a significant impact on the student's perceived learning outcomes and actual performance.

The literature has also shown that prior programming experience affects students' perceived learning and outcomes. (Bergin & Reilly, 2005; Bowman, Jarratt, Culver, and Segre, 2019). Students' perception of understanding a topic has the strongest correlation with their programming performance, and their own experience is related to how well they understood the concepts and their level of confidence their own work. Given this research, we propose our second hypothesis as

H2: A student's prior experience of programming has a significant impact on the student's perceived learning outcomes and actual performance.

Language Characteristics

In the history of programming languages, several types with different language characteristics have emerged, ranging from procedural (e.g., COBOL and C), OO (object-oriented, e.g., Java and C++), scripting (e.g., JavaScript), to visual (e.g., Visual Basic). Since the 1990s, Java has been a dominant language for teaching introductory programming (Shein, 2015). As a scripting language, Python is advantageous for its simplicity in syntax and flexibility in data structures, and has become more popular in recent years in introductory programming courses (Shein, 2015). Based on these findings, we posit in this research that

H3: A student's perceptions of the language characteristics of Python have a significant impact on the student's perceived learning outcomes and actual performance.

Context Characteristics

Learning context is a multi-faceted construct and may vary in terms of type (e.g., orienting context, instructional context, and transfer context) and level (learner, immediate environment, and organizational) (Tessmer & Richey, 1997). An individual's perception of the learning context may have a profound impact on his/her learning experience (Ramsden, 2005). The course design (e.g., lectures and topics) and study process can affect students' understanding of the concepts and performance in a Java programming course (Govender, 2009). Similarly, different teaching approaches (lecture + exercise vs. lecture-only) have been found to result in different student performance in an introductory C programming course in an IS program (Zhang et al., 2013). The literature has also reported the impacts of other contextual factors. This research focuses on the impact of course design in terms of topics and homework assignments. We hypothesize that

H4: A student's perception of the course design has a significant impact on the student's perceived learning outcomes and actual performance.

3. COURSE DESIGN

The introductory Python programming course is an elective for undergraduate CIS (Computer Information Systems) majors and minors at a northeastern U.S. business university. Undergraduate CIS majors are required to take a semester course in Java programming (Java I) and can choose to take an advanced Java programming course (Java II) as an elective. Undergraduate CIS minors take a course in HTML and JavaScript, and may take Python to further their study of programming. This Python course has no prerequisites other than an introductory IT course required of all first-year students, and recently has become a prerequisite for the Introduction to Data Science course offered through the Mathematics department.

This course met for two 80-minute sessions each week in a 14-week semester. Each class session included instructor-led lectures or demonstrations, and often short, in-class exercises that reinforced the topics presented. One instructor taught two sections; the other taught one section. All sections used the same syllabus and shared common assignments and exams.

The evaluation of student performance consisted of seven programming assignments (40% of the grade), lab participation (5%), midterm exam (25%), and final exam (30%). Table 1 in Appendix 2 presents the topics covered and the seven homework assignments. Table 2 in Appendix 2 shows the grade distribution across three sections of the course. The average grade was 2.7/4.0.

This course presents basic programming concepts and techniques using Python 3, including loops and selection statements; data structures (e.g., lists and dictionaries); classes, and objects. Instructors omitted advanced topics such as higher order functions (e.g., map, reduce, filter, lambda), and other topics frequently taught in Java programming courses (e.g., graphics and user interface design), teaching instead, basic capabilities of several popular Python libraries for data analysis: NumPy, Matplotlib, and Pandas.

Including data analytics topics in an introductory Python programming course is a relatively new phenomenon, as evidenced by the lack of introductory textbooks from major publishers containing this content. Table 3 in Appendix 2 lists popular introductory Python textbooks from major publishers. These texts have a computer science focus and include advanced programming topics such as recursion, inheritance and polymorphism. Case studies or coding examples on graphical user interfaces, graphics processing, operating systems, or client server programming are less relevant to information systems students learning Python because of their interest in data science or data analytics. On the other hand, reference textbooks teaching data science topics generally assume prior programming experience.

In addition to a standard Python textbook, we used online documentation for reference when teaching data analytics topics, and had students interact with examples and materials in the same way that professional developers might use these resources. This approach ensures the analytics examples use current versions of those modules and minimizes the burden on instructors to create a plethora of new materials. A homework assignment had students use functions from the three analytics libraries to perform simple text analysis of a sample of tweets.

4. RESEARCH METHODS

Survey Methodology

To answer our research questions, we used the survey methodology to collect data from the three sections of this course. A pre-course survey was administered in the first week of the semester and a post-course survey in the last week before the final exam. The pre-course questionnaire consists of questions about the student demographics, background, prior programming experience, and motivations to take the course. The post-course survey includes questions about students' attitudes and opinions about the course design (topics and homework assignments), their learning styles, and perceived outcomes of this course.

Assignments and exams were standardized across all instructors and sections. The 70 students who enrolled in the three sections were invited to take the pre- and post-course surveys. Both surveys were administered online where students' emails were captured by the survey website (Qualtrics) through individualized invitation links sent to students' email accounts. However, students were assured that their responses would not be accessed before their grades were posted to remove the social desirability bias (Campbell & Standley, 1963).

Among these students, 36 out of 70 (51.4%) are male and 34 (48.5%) are female. The mean age is 20.8 years. The majority of the students are seniors (n = 39, 55.7%) or juniors (n = 26, 37.1%) and only 6 (8.6%) students are sophomores and one student is a freshman. The large number of seniors is attributed to seniors having priority to register for the class first. Students majored in different business disciplines including CIS (n = 27, 38.6%), Finance (n = 15, 21.4%), Actuarial Science (n = 9, 12.9%), and other business majors such as Accounting, Marketing, Management, etc. (n = 17, 24.3%). Two students had not declared their majors by the time of the pre-course survey. Fifty-six students (80%) indicated that they had prior experience of at least one programming language, including Scratch, VB, JavaScript, Java, C++, or C#. The numbers of students who had taken Java I and Java II are 37 (52.9%) and 11 (15.7%), respectively. In addition, 28 students (40%) had taken a web development course using HTML and JavaScript.

Six of the returned responses were incomplete with missing answers to some important questions and therefore removed from the study. The resulting sample consisted of 64 valid responses.

Variables and Measures

Independent variables used in this study are grouped into three categories: *individual characteristics*, *language characteristics*, and *course design* (*context*) *characteristics*. Tables 1 and 2 in Appendix 1 list the variables and corresponding items in the pre- and post- survey questionnaires.

Individual characteristic variables include gender, year, number of motivations (#motivs), number of prior programming languages (#prior langs), and three dummy variables representing whether a student had taken Java I (Java 1), Java II (Java 2), and the Web Development (HTML) courses, respectively. As students grow and become more mature over their four years of college, we use a student's age and year (i.e., freshman, sophomore, junior, and senior) to approximately represent his/her cognitive development level. The number of motivations is captured by a pre-course survey item asking students their motivation to take the course with four non-exclusive options: "to increase my career opportunities", "I'm interested in the topic", "I will use Python in my own business in the future," and other (specify). The pre-course survey also asks students to check any programming languages they had learned previously (e.g., Scratch, VB, JavaScript, Java, etc.).

To assess individual learning style, a survey item asks students, when encountering a problem or an error, how frequently (sum to 100%) they would (a) ask the instructor for help, (b) visit the CIS learning center, (c) ask other classmates, (d) solve by themselves, or (e) search online. The total from (a)-(c) is calculated as an indicator (style_stopper) for the extent to which a student is a "stopper" (Perkins et al., 1989). The language characteristic group includes two variables measured by two 5-point Likert scale questions in the post-course survey: perceived difficulty of Python syntax (syntax) and the perceived difficulty of programming logic (logic).

The independent variables in the context group regarding the course design are perceived usefulness of the topics (topics useful), perceived relevance of the topics (topics relevant), perceived helpfulness of the homework assignments (hw helpful), and perceived difficulty of homework (hw difficult). The averages of the scores for the topics and homework assignments by each student are used for the values of these variables.

The control variables include age, section, major, perceived overall difficulty of the course (course_difficult), and student self-reported average number of hours spent on this course in each week (hours_spent). Also used as a control variable, Python_relevant, is a student's perceptions of the overall relevance of Python measured by a group of six 5-point Likert scale questions (ranging from strongly disagree to strongly agree) in the post-course survey. The average of the six scores by each student is used for the value of this variable.

The two dependent variables are a student's perceived outcomes (outcomes) and the actual performance (grade). The perceived outcomes are captured in the post-course survey using a set of four 5-point Likert scale questions and measured using the average of the four scores (see Appendix). The student grade is a value between 0 and 100.

The post-semester survey also included openended questions on the delivery of this course and suggestions for future semesters.

4. ANALYSIS AND RESULTS

Perceived Relevance

To address the first research question (RQ1) about the perceived relevance of the Python programming course, we performed descriptive analysis of the responses from the surveys. The post-survey items regarding the overall relevance (Python_relevant) and the relevance of specific topics (topics_relevant) were used to assess students' perceptions (see Table 4 in Appendix 2). The scores range from 1 (strongly disagree) to 5 (strongly agree). The first data column in Table 4 presents the means (and standard deviations) of these variables for all students.

Figure 1(a) in Appendix 3 displays the average relevance overall perceived of Python programming skills broken down to six aspects; and Figure 1(b) shows the average perceived relevance of the individual topics. This suggests that business students generally agree that Python programming skills are very relevant to their future career and valued by employers. also tended to believe Students that programming concepts (e.g., data types and control structures) are very important.

We further investigated the difference in perceptions of relevance among different majors (CIS, Finance, Actuarial Science, and other business majors). The second through the last data columns in Appendix 2, Table 4 reports the means (and standard deviations) of different majors in terms of their perceptions of overall relevance and topic relevance. This suggests IS majors are most likely to appreciate Python programming skills as relevant to their future careers, followed by Finance and other business majors. Similarly, IS majors valued the topics most, followed by the Actuarial Science, Finance, and other business majors.

As many as 80% of the students selected "to increase my career opportunities", as their motivation for taking the course, while 42.9% selected "I'm interested in the topic", 38.6% checked "I will use Python in my own business in the future," and 10% listed other motivations such as "My internship requires me to learn programming" (see Appendix 3, Figure 2). These responses show strong motivations among business majors to take Python programming courses to enhance their career prospects.

Factors Affecting Learning Outcomes and Performance

Students' perceptions of learning outcomes are largely positive, with mean scores ranging between 4 (agree) to 5 (strongly agree). Appendix 3, Figure 3 displays students' selfassessment about how much they had learned and how they would benefit from this course.

To investigate the impact of various factors on perceived learning outcomes and student's actual performance (RQ2), we performed linear regression analysis and tested the hypotheses. The independent variables include eight variables for individual characteristics, two for language characteristics, four for course design, and six control variables. Table 5 in Appendix 2 reports the standardized coefficients and R²s from the linear regression analyses using grade and perceived outcomes as the dependent variables. After controlling for effects of age, section, major, time spent, and perceptions of overall difficulty and relevance, three out of the eight individual characteristics have significant impact on the actual performance of students: gender, number of motivations, and learning styles. Specifically, female students performed significantly better than male students, contradicting to gender stereotypes. However, the number of motivations was negatively associated with grade. This could be because that this variable measured only the number of motivations rather than the strength of the motivations. Unsurprisingly, learning styles mattered and stoppers who ceased to try and tackle problems by themselves tended to perform worse than the movers. The cognitive development level (approximated by year) showed no impact on student performance. We note that none of the individual characteristics affected the perceived learning outcomes of the students. As a result, H1 is partially supported.

programming Students' prior language experience has no impact on the actual performance and the perceived outcomes. Specifically, the number of prior languages (#prior_langs) and the experience of OO programming (Java_1 and Java_2) did not seem to help students achieve higher grade in Python programming. This confirms findings from other prior studies on the poor transferability of OO knowledge to other languages (Robins et al., 2003; Urbaczewski & Wheeler, 2001). In addition, students did not benefit significantly from their prior experience of web development using HTML. Therefore, H2 is not supported.

For language characteristics, the harder a student perceived Python's programming logic, the worse the student performed in the course and more negative the student perceived the learning outcomes. However, the perception of the Python syntax had no impact on the two dependent variables. Consequently, H3 is partially supported.

Regarding course design, students' perceptions of the usefulness and relevance of topics had no impact on their grades but were positively associated with their perceptions of the learning outcomes. That is, if students perceived the topics covered to be useful and relevant, they tended to believe that they had learned new knowledge and skills. The perceived difficulty level of homework assignments was negatively associated with grade, but not associated with perceived learning outcomes significantly. Naturally, students who struggled on homework assignments had difficulty achieving success in this programming course. To summarize, H4 is partially supported.

A rather surprising observation is that students majoring in CIS tended to perform worse than students with other majors. One possible reason could be that 55% of the CIS students were in their senior year and were busy with internship jobs and had focused less on course work. We speculate that CIS students who had taken Java courses thought they could rely on their previous programming knowledge to help get them through, and so they spent less time on it. For some of these students, the course may have been more difficult than they anticipated.

Another significant control variable is the time spent in each week. Although students who spent a lot of time on the course materials and homework assignments might not have been able to achieve better grades, they tended to perceive the learning outcomes more positively.

Students' Feedback on Data Analytics

Analysis of students' responses to the openended questions in the post-semester survey shows that business students especially liked the topics on data analytics. Of the 58 students responding to the question - "which topics do you wish had additional coverage in the course?" - 30 mentioned data analytics. This student's remarks were representative:

"The most applicable topic in the course was data analytics. The insurance industry is very data driven, so having knowledge of Pandas will help to easily analyze data."

Many students wished the course spent more time on data analytics as expressed in this response:

"Midway through the course I looked up how to apply analytics to Python and saw the Pandas module. If we went more in depth with Pandas, I think knowing that could help me more in my job as an investment analytics associate at a media agency."

6. DISCUSSION

Our research seeks to investigate how IS and business students perceive the relevance of an introductory programming course in Python, a widely used programming language for data analytics, and how their perceived learning outcomes and actual performance are affected by various individual, contextual, and language factors. Results show that business students generally perceive Python programming skills to be rather relevant. However, different majors have varying perceptions on the relevance of specific topics. Various factors impact learning outcomes and performance.

Impact of Individual Characteristics

Business students are especially career-focused. Many recognized the importance of developing coding skills and having exposure to data analytics to increase their future employment opportunities. The demand for Python in the IS curriculum will continue to increase as programs of study expand in data analytics and related fin-tech (finance/technology), auditing fields: analytics, business intelligence, and machine learning. In our institution, the enrollment has increased by a factor of six since the course was first offered in 2017. The widespread use of Python as both an application development and data analytics language combined with its easyto-learn reputation imply that students who have Python skills will continue to be in demand in the workplace.

We have found that the gender effect exists in the Python programming course. Although some studies have reported mixed results regarding performance difference between male and female students (Lau & Yuen, 2009; Underwood, et al., 1990; Yau & Cheng, 2012), in this study, female students performed significantly better than male students, contradicting to gender stereotypes. In fact, at least three female students who completed this course have been employed as student tutors in the university's IS Learning Center, where they serve as role models to assist current students and encourage future students to take the course. Our analysis also demonstrates the impact of learning style (stoppers vs. movers) on performance, but provides no support for the common belief that prior programming experience helps improve performance. Neither prior experience of an OO language (Java) nor a scripting language (HTML) contributes to a high grade. Follow-up interviews with some students showed that because they knew a prior programming language such as Java, they assumed it would be easier to learn a second programming language. Yet students with little or no experience learning programming for the first time worked very hard and outperformed many of them.

This implies that Python is a good candidate to serve as an introductory programming language, requiring no prior coding experience. An expanding IS curriculum would benefit from offering Python as one of several alternatives for a first programming language. Furthermore, this course may stimulate interest in IS courses and help increase enrollment. In our study, two students who had not declared their majors at the beginning of the semester explicitly indicated in their post-semester survey that they would choose CIS as their majors; and 24 out of 37 non-CIS majors indicated that they would choose to take more CIS courses in the future.

Impact of Language Characteristics

Although Python's syntax is comparatively simple and easy to learn, some students may still find the programming logic challenging. Understanding programming logic requires the learner to form a mental model of the working mechanisms of computers and programming languages (Mayer et al., 1989). Therefore, we suggest that, although a Python programming course may not need any pre-requisite, instructors may consider spending some time introducing basic concepts about computers and computing (e.g., memory locations, variable registry, and run-time machines) and general problem-solving strategies (e.g., divide and conquer, top-down and bottom-up approaches). Students who can identify patterns in data, break complex problems into discrete simpler tasks, and think critically, logically and linearly will better understand programming logic and be able to diagnose errors.

Impact of Course Design

We found that students' perceptions of the usefulness and relevance of topics are predictors of their perceptions of the learning outcomes, while the perceived difficulty of homework assignments is associated with their actual performance. Typical programming assignments (e.g., board games) that often are used in CS programming courses may not necessarily be perceived as relevant and useful by business majors. The Battleship assignment (#6) in our course, for example, was rated the least relevant (average = 1.62/5) among the seven assignments. Hence, we suggest that instructors consider using more business-oriented problems such as order processing and customer review analysis when designing programming assignments for business majors.

7. CONCLUDING REMARKS

This study has some limitations. First, the sample is relatively small with only 64 students. Although it is sufficient to conduct statistical tests, a largescale sample may be more representative of opinions and perceptions of IS and business students. Second, findings are based on the analysis of the delivery of the Python course in a single semester in one undergraduate IS program. Whether the findings can be generalized to other IS programs, which seek to incorporate Python programming courses in their curricula remains unknown.

Teaching Python to IS students necessitates a business focus on the course topics, demonstrations, and homework assignments. Students with prior programming experience may have some advantage over those new to coding, when learning the syntax for sequence, selection, and repetition coding elements in Python. Intermediate topics such as lists, dictionaries and objects proved to be the most difficult topics to learn conceptually. Moreover, although data analytics topics are not included in most introductory Python textbooks, results show that including them added relevance and appeal to a varied business student population enrolled in the course.

Students were keenly aware of the applications of Python to data analytics and preferred datarelated examples throughout the course. We now propose, and the course has evolved to teaching introductory programming concepts using a business perspective, introducing Pandas and other analytics modules earlier as soon as students have the skills to interact with these tools. This enables instructors to create new assignments that integrate programming concepts (loops, decisions, data structures, files) with analytics elements (charts, statistics functions, structured data) to create simple business applications. Examples include computing currency conversion, calculating loan payments, graphing stock prices, analyzing Twitter data, and creating a store-finder by filtering a large data set to find local stores and plot them on a map.

The continued success of the introductory Python course may generate interest in offering a second Python course, which covers more advanced topics necessary for data analytics, including web scraping, creating dashboards, and using additional libraries for machine learning and data mining.

REFERENCES

Agarwal, R., & Lucas, H. C. (2005). The information systems identity crisis: Focusing

on high-visibility and high impact research. *MIS Quarterly, 29*(3), 381-398.

- Alshare, K. A., & Lane, P. L. (2011). Predicting student-perceived learning outcomesand satisfaction in ERP courses: An empirical investigation. *Communications of the Association for Information Systems, 28*, 571-584.
- Baskerville, R. L., & Myers, M. D. (2002). Information systems as a reference discipline. *MIS Quarterly*, 26(1), 1-14.
- Bell, C. C., Mills, R. J., & Fadel, K. J. (2013). An analysis of undergraduate information systems curricula: Adoption of the IS 2010 curriculum guidelines. *Communications of the Association for Information Systems*, 32(2), 73-94.
- Benbasat, I., & Zmud, R. W. (2003). The identity crisis within the IS discipline: Defining and communicating the discipline's core properties. *MIS Quarterly, 27*(2), 183-194.
- Bergin, S., & Reilly, R. (2005). Programming: factors that influence success. In *Proceedings of the 36th SIGCSE technical symposium on Computer science education* (pp. 411-415).
- Biehler, R. F., & Snowman, J. (1986). *Psychology Applied to Teaching*. Boston, MA: Houghton Miffin Company.
- Bowman, N. A., Jarratt, L., Culver, K. C., & Segre,
 A. M. (2019). How Prior Programming Experience Affects Students' Pair Programming Experiences and Outcomes. In Proceedings of the 2019 ACM Conference on Innovation and Technology in Computer Science Education (pp. 170-175).
- Campbell, D. T., & Standley, J. C. (1963). *Experimental and Quasi-Experimental Designs for Research*. Boston, MA: Houghton Mifflin Company.
- Cass, S. (2018). The 2018 top programming languages. *IEEE Spectrum*. Retrieved July 1, 2020 from https://spectrum.ieee.org/atwork/innovation/the-2018-topprogramming-languages.
- Clayton, P. R., & Clopton, J. (2019). Business curriculum redesign: Integrating data

analytics. *Journal of Education for Business*, 94, 57-63.

- Detienne, F. (1990). Expert programming knowledge: A schema based approach. In J. M. Hoc, T. R. G. Green, R. Samurcay & D. J. Gillmore (Eds.), *Psychology of Programming*, (pp. 205-222). London: Academic Press.
- Gorgone, J. T., Davis, G. B., Valacich, J. S., Topi, H., Feinstein, D. L., & Longenecker Jr., H. E. (2002). IS 2002 model curriculum and guidelines for undergraduate degree programs in information systems. *The DATA BASE for Advances in Information Systems*, 34(1), 1-53.
- Govender, I. (2009). The learning context: Influence on learning to program. *Computers & Education, 53*(4), 1218-1230.
- Gupta, B., Goul, M., & Dinter, B. (2015). Business intelligence and big data in higher education: Status of a multi-year model curriculum development effort for business school undergraduates, MS graduates, and MBAs. *Communications of the Association for Information Systems, 36*, 449-476.
- Hilgers, M. G., Stanley, S. M., Elrod, C. C., & Flachsbart, B. B. (2015). Big data and business analytics in a blended computingbusiness department. *Issues in Information Systems*, *16*(1), 200-209.
- Holoman, J. (2018). Teaching Statistical Computing with Python in a Second Semester Undergraduate Business Statistics Course. *Business Education Innovation Journal*, 10, 104-110.
- Horschig, S., Mattis, T., & Hirschfeld, R. (2018). Do Java Programmers Write Better Python? Studying Off-language Code Quality on GitHub, In Conference Companion of the 2nd International Conference on Art, Science, and Engineering of Programming (Programming'18 Companion) (pp. 126-134). New York, NY: Association for Computing Machinery.
- Kolb, D. A. (1976). *The Learning Style Inventory: Technical Manual*. Boston, MA: McBer & Co.
- Lau, W. W. F., & Yuen, A. H. K. (2009). Exploring the effects of gender and learning styles on computer programming performance:

implications for programming pedagogy. *British Journal of Educational Technology,* 40(4), 696-712.

- Lau, W. W. F., & Yuen, A. H. K. (2011). Modelling programming performance: Beyond the influence of learner characteristics. *Computers & Education*, *57*(1), 1202-1213.
- Malik, S. I., & Coldwell-Neilson, J. (2017). Impact of a new teaching and learning approach in an introductory programming course. *Journal of Educational Computing Research*, 55(6), 789-819.
- Mayer, R. E., Dyck, J. L., & Vilberg, W. (1989). Learning to program and learning to think: What's the connection? In E. Soloway & J. C. Spohrer (Eds.), *Studying the Novice Programmer* (pp. 113-124). Hillsdale, NJ: Lawrence Erlbaum.
- Offenholley, K. (2012). Gaming Your Mathematics Course: The Theory and Practice of Games for Learning. *Journal of Humanistic Mathematics*, 2(2), 79–92.
- Pendergast, M. O. (2006). Teaching introductory programming to IS students: Java problems and pitfalls. *Journal of Information Technology Education: Research, 5*(1), 491-515.
- Perkins, D. N., Hancock, C., Hobbs, R., Martin, F., & Simmons, R. (1989). Conditions of learning in novice programmers. In E. Soloway & J. C. Spohrer (Eds.), *Studying the Novice Programmer* (pp. 213-229). Norwood, NJ: Ablex.
- Piaget, J. (1972). Intellectual evolution from adolescence to adult. *Human Development*, *15*, 1-12.
- Ramel, D. (2019). Popularity index: Python is 2018 'Language of the Year'. Retrieved July 1, 2020 from https://adtmag.com/articles/2019/01/08/ti obe-jan-2019.aspx.
- Ramsden, P. (2005). The context of learning in academic departments. In F. Marton, D. Hounsell & N. Entwistle (Eds.), *The Experience of Learning: Implications for teaching and studying in higher education* (pp. 198-216). Edinburgh: University of Edinburgh.

- Robey, D. (1996). Research Commentary: Diversity in information systems research: Threat, promise, and responsibility. *Information Systems Research*, 7(4), 400-408.
- Robins, A., Rountree, J., & Rountree, N. (2003). Learning and teaching programming: A review and discussion. *Computer Science Education, 13*(2), 137-172.
- Rohmeyer, R., Espejo, P. S., Sun, L., & Frederick, C. (2017). A human factors perspective on learning programming languages using a second language acquisition approach. Paper presented at the 2017 ASEE Zone II Conference, San Juan, Puerto Rico, March 2-5, 2017.
- Romero, P., Lutz, R., Cox, R., & du Boulay, B. (2002). *Co-ordination of multiple external representations during Java program debugging.* Paper presented at the IEEE 2002 Symposia on Human Centric Computing Languages and Environments, Arlington, VA, September 3-6, 2002.
- Roussev, B. (2003). Teaching introduction to programming as part of the IS component of the business curriculum. *Journal of Information Technology Education: Research, 2*, 349-356.
- Saltz, J., Armour, F., & Sharda, R. (2018). Data science roles and the types of data science programs. *Communications of the Association for Information Systems, 43*, 615-624.
- Shaw, R.-S. (2012). A study of the relationships among learning styles, participation types, and performance in programming language learning supported by online forums. *Computers & Education, 58*(1), 111-120.
- Shein, E. (2015). Python for beginners. *Communications of the ACM, 58*(3), 19-21.
- Sidorova, A. (2013). Business analysis as an opportunity for IS programs in business schools. *Communications of the Association for Information Systems, 33*, 521-540.
- Silveyra, J. (2019). Introducing Students to Computer Science and Programming Using Data Analytics. *The Journal of Computing Sciences in Colleges*, 34, 107-118.

- Tessmer, M., & Richey, R. C. (1997). The role of context in learning and instructional design. *Educational Technology Research and Development*, *45*(2), 85-115.
- Tie, H. H., & Umar, I. N. (2010). The impact of learning styles and instructional methods on students' recall and retention in programming education. Paper presented at the the 18th International Conference on Computers in Education, Putrajaya, Malaysia.
- Topi, H., Helfert, M., Ramesh, V., & Wigand, R. T. (2011). Future of Master's level education in information systems. *Communications of the Association for Information Systems, 28*, 437-449.
- Topi, H., Valacich, J. S., Wright, R. T., Kaiser, K., Numamaker Jr., J. F., Sipior, J. C., et al. (2010). IS 2010: Curriculum guidelines for undergraduate degree programs in information systems. *Communications of the Association for Information Systems*, 26, 359-428.
- Underwood, G., McCaffrey, M., & Underwood, J. (1990). Gender differences in a cooperative computer-based language task. *Educational Research*, 32(1), 44-49.
- Urbaczewski, A., & Wheeler, B. C. (2001). Do sequence and concurrency matter? An investigation of order and timing effects on student learning of programming languages. *Communications of the Association for Information Systems, 5*, Article 2.
- US News & World Report. (2018). Best Undergraduate Business Management Information Systems Programs. Retrieved

July 4, 2018 from https://www.usnews.com/best-colleges/rankings/business-management-information-systems.

- White, G. L., & Sivitanides, M. P. (2002). A theory of the relationship between cognitive requirements of computer programming languages and programmers' cognitive characteristics. *Journal of Information Systems Education*, *13*(1), 59-66.
- Wiedenbeck, S., Ramalingam, V., Sarasamma, S., & Corritore, C. L. (1999). A comparison of the comprehension of object-oriented and procedural programs by novice programmers. *Interacting with Computers*, 11, 255-282.
- Wilder, C. R., & Ozgur, C. O. (2015). Business Analytics Curriculum for Undergraduate Majors. *INFORMS Transactions on Education*, 15, 180-187.
- Wymbs, C. (2016). Managing the Innovation Process: Infusing Data Analytics into the Undergraduate Business Curriculum (Lessons Learned and Next Steps). *Journal of Information Systems Education*, 27(1), 61-74.
- Yau, H. K., & Cheng, A. L. F. (2012). Gender difference of confidence in using technology for learning. *Journal of Technology Studies*, 38(2), 74-79.
- Zhang, X., Zhang, C., Stafford, T. F., & Zhang, P. (2013). Teaching introductory programming to IS students: The impact of teaching approaches on learning performance. *Journal of Information Systems Education*, 24(2), 147-155

Editor's Note:

This paper was selected for inclusion in the journal as an EDSIGCON 2020 Meritorious Paper. The acceptance rate is typically 15% for this category of paper based on blind reviews from six or more peers including three or more former best papers authors who did not submit a paper in 2020.

Variables		Items				
age	What is your age?					
gender	What is your gender?					
genuer	o Male		0	Female		
Waar	What is your current year?					
year	o Freshman o	Sophomore	0	Junior	 Senior 	
	What motivated you to tak					
	I want to increase my career opportunities;					
#motivs	I will use Python in my future business or partnership;					
	I am just interested in the topic;					
	Other, please spece		_			
	Have you used any of the	following language	before?	•		
<pre>#prior_langs</pre>	Scratch	🗆 VB			JavaScript	
	🗆 Java	□ C++			C#	
Java_1	Have you taken any of the following courses?					
Java_2	🗆 Java I	🗆 🛛 Java II			Web	
HTML					Development	

Appendix 1. Survey Items

Table 1. Variables and items in the pre-course survey.

Variables	Items				
syntax	How do you rate the difficulty level of	5-point Likert scale ranging from very			
-,	Python syntax?	difficult to very easy			
logic	How do you rate the difficulty level of	5-point Likert scale ranging from very			
	Python programming logic?	difficult to very easy			
	How do you rate the usefulness of these topi	CS?			
	 variables and data types 				
	- loops and selections				
topics useful	 strings and text files 	5-point Likert scale ranging from useless to			
cop.co_uoo.u.	- lists and dictionaries	very helpful for each topic			
	- functions				
	 classes and objects 				
	- data analytics				
	How do you rate the relevance of these topic	s to your future work?			
	 variables and data types 				
	 loops and selections 				
topics_relevant	 strings and text files 	5-point Likert scale ranging from irrelevant			
topics_relevant	 lists and dictionaries 	to very relevant for each topic			
	- functions	to very relevant for each topic			
	 classes and objects 				
	- data analytics				
	How do you rate the helpfulness of the home	work assignments for you to learn			
	programming?				
	- HW1: About You				
	- HW2: Restaurant				
hw_helpful	- HW3: Buzz Game	5-point Likert scale ranging from not			
	 HW4: User Account Management 	helpful to very helpful for each assignment			
	 HW5: Donor Information Processing 	helpful to very helpful for each assignment			
	- HW6: Battleship Game				
	- HW7: Twitter Analyzer				
	How to you rate the difficulty level of the homework assignments?				
hw_difficult	- HW1: About You				
	- HW2: Restaurant				
	- HW3: Buzz Game	5-point Likert scale ranging from very			
	- HW4: User Account Management				
	- HW5: Donor Information Processing	difficult to very easy for each assignment			
	- HW6: Battleship Game				
	- HW7: Twitter Analyzer				
Python relevant	To which extent do you agree with the following statements?				

	 Python is used often in industry Employers value Python skills Knowing Python will help me get a job It is important for managers/consultants to be able to know programming Having programming skills shows my commitment to an IT career Even if I don't write code in my feature job, it is still important to know how 	5-point Likert scale ranging from strongly disagree to strongly agree for each statement
outcomes	After taking this course, I feel that - I have learned useful knowledge about programming - I have gained important programming experience - Compared to other students in my major I have become more competitive in the job market - My programming skills enable me to tackle more challenging real-world problems	5-point Likert scale ranging from strongly disagree to strongly agree for each statement
course_difficult	Overall, how will you rate the difficulty level of this course?	5-point Likert scale ranging from very difficult to very easy
style_stopper	- Ask my classmates% - Search online resources%	en do you (sum to 100%) - Visit the IS learning center% - Figure out on my own%
hours_spent	On average, how many hours did you spend readings, or projects for this course?	outside of class working on assignments, 8-12 hours 12-16 hours

Table 2. Variables and **items** in the post-course survey.

Appendix 2. Tables

#	Topics	Homework Assignments	Competencies Demonstrated
1	Display information using <i>print</i> ()	About You: print information about you	Input and print functions
2	Expressions and Data Types	Restaurant: calculate totals of food orders based on unit price and quantity purchased	Built in functions, formatting
3	Control Structures (loops and selections)	Buzz Game: test for numbers containing or divisible by 7 (Offenholley, 2012)	For Loops, While Loops, If/Else, and If/Elif/Else statements, writing functions that return values
4	Strings and Text Files	User Account Management: store usernames, passwords, and allow users to add/edit/delete account information	Read and write text files, CSV files, use CSV reader and DictReader
5	Data Structures (List and Dictionary)	Donor Information Processing: maintain list of donors and donation amounts; determine most generous donors, and total donations	Read CSV files into a dictionary, list and dictionary methods
6	Classes and Objects	Battleship Game: create different classes (Grid, Ship, Game); enable communication and collaboration between objects	Create original classes and objects, constructors and methods
7	Introduction to Data Analytics	Tweet Analyzer: download and analyze a sample of tweets to determine most popular hashtags; create charts showing frequencies of hashtags and mentions	Test File Processing, Charts with Numpy and Matplotlib, filtering and sorting Pandas DataFrames, pie, bar, and other charts, with Pandas

Table 1. Topics and homework assignments.

Numeric Grade	Letter Grade	Instructor 1, Section 1	Instructor 1, Section 2	Instructor 2, Section 1
4.0	А	2	4	2
3.7	A-	5	3	3
3.3	B+	1	4	3
3.0	В	1	2	2
2.7	B-	5	3	3
2.3	C+	3	3	1
2.0	С	2	4	4
1.7	C-	1	0	1
1.3	D+	1	1	0
1.0	D	0	1	1
0.7	D-	0	0	1
F	F	2	0	1

Table 2. Grade distribution frequency across three sections offered.

Introductory Python Textbooks Considered.

- Downey, Allen. Think Python: How to Think like a Computer Scientist. O'Reilly Press, 2016.
- Lambert, Kenneth. Fundamentals of Python: First Programs 2nd Edition. Cengage, 2019.
- Liaing, Y. Daniel. Introduction to Programming Using Python. Pearson, 2013.
- Punch, William & Enbody, Richard. The Practice of Computing Using Python. Pearson. 2017.
- Zelle, John. Python Programming: An Introduction to Computer Science. Franklin, Beedle. 2017

Торіс	Downey	Lambert	Liaing	Punch	Zelle
Computing Overview	1	1	1	0	1
Basic I/O and simple	2	2	1	1	2
programs					
Numeric Data Types	2	2	2		3
Graphics, Image Processing		7			4
Strings	8	4	3,8	4	5
Lists, Tuples, Dictionaries	10,11,12	5	10,11,14	7,9	5,11
Files and Exceptions	14	4	13	6, 14	5
Functions	3,6	6	6	5,8	6
If Statements and Booleans	5	3	4	2	7
Loops and Booleans	7	3	5	2	8
Program Development	4,9,20		7	10	9
Classes and Objects	15,16,17,18	9	12	11, 12, 13	10, 12
Algorithms	20	11		3	13
Recursion	5		15	15	13
Advanced Topics	19			16	
Windows-Based GUI		8	9		
Networking /Client Server		10			
Data Analytics Modules	NONE	NONE	NONE	NONE	NONE

Table 3. Python Textbooks and Contents. Numbers are corresponding chapter/modules covering each topic.

		Individual Majors			
	All Majors	CIS	Finance	Actuarial Science	Other Business Majors
Overall relevance (Python_relevant)	3.49 (1.21)	3.73 (1.50)	3.59 (0.82)*	3.11 (0.61) **	3.21 (1.10) **
Topic relevance (topics_relevant)	3.97 (0.82)	4.21 (0.87)	3.82 (0.95)*	3.89 (0.78)**	3.66 (0.64) **

^{**} *p* < 0.01; ^{***} *p* < 0.001

Table 4. Students' perceptions of the relevance of Python programming course.

		Grade	Perceived Outcomes
	year	-0.255	0.039
	gender (female)	0.405**	0.199
	#motivs	-0.281**	-0.015
Individual	<i>#prio_langs</i>	0.165	0.166
Individual	Java_1	-0.034	0.058
	Java_2	-0.138	0.115
	HTML	-0.009	-0.247
	style_stopper	-0.342*	0.049
	syntax	-0.146	0.059
Language	logic	-0.231*	-0.239*
	topics_useful	-0.056	0.325**
Course Design	topics_relevant	0.215	0.309**
Course Design	hw_helpful	0.048	0.173
	hw_difficult	-0.32*	-0.035
	age	0.114	-0.089
	section	0.054	-0.171
	Major (IS)	-0.356**	-0.041
Control	hours_spent	0.01	0.432**
	overall_difficult	-0.077	-0.191
	overall_ relevance	-0.031	0.068

0.67

0.64

R² **p < 0.01, *p < 0.05

Table 5. Summary of regression analysis results.



(a)

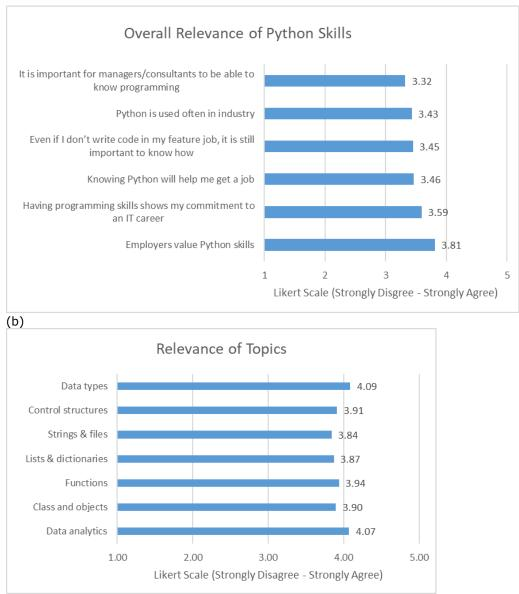


Figure 1. Students' opinions about the relevance of Python programming skills (a) and the relevance of individual topics (b).

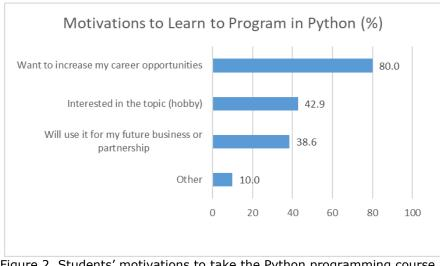


Figure 2. Students' motivations to take the Python programming course.

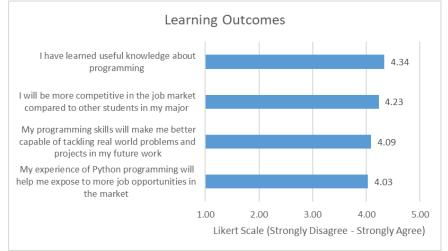


Figure 3. Students' perceptions of the learning outcomes.